

### Home Learning Grid Year 1



Week Commencing – 18.05.2020 Work to be completed in workbooks.

	1	2	3	4	5
Phonics/ Spelling	'i' sound We are learning to explore alternative pronunciation of 'i'.  'i' in fin and find  Read the words on the list.  Can you write them into sentences?  Read the phonics comic for 'i'	'o' sound We are learning to explore alternative pronunciation of 'o'.  'o' in hot and cold Read the words on the list.  Can you write them into sentences?  Read the phonics comic for 'o'	'c' sound We are learning to explore alternative pronunciation of 'c'.  'c' in cat and cent  Read the words on the list.  Can you write them into sentences?  Read the phonics comic for 'c'	'g' sound We are learning to explore alternative pronunciation of 'g'.  'g' in got and gem  Read the words on the list.  Can you write them into sentences?  Read the phonics comic for 'g'	Pyramid common exception words Create pyramid words to help spell the year 1 common exception words. See sheet below
Reading	News reporter  Choose an article and read it like a news reporter.  Maybe look at cbbc's Newsround for inspiration.	https://www.oxfordowl. co.uk/for-home/  Username: yearlam Password: read  Username: yearlaa Password: read  Username: yearlaa Password: read  Choose an online ebook to read — use your phonics to sound out the words.	Reading Comprehension  Read the sentences and colour in the alien correctly.	https://www.oxfordowl. co.uk/for-home/  Username:yearlam Password:read  Username:yearlea Password:read  Choose an online ebook to read — use your phonics to sound out the words.	Non-fiction book  Read a non-fiction book.  Look at the features of a non-fiction book. What do they have?

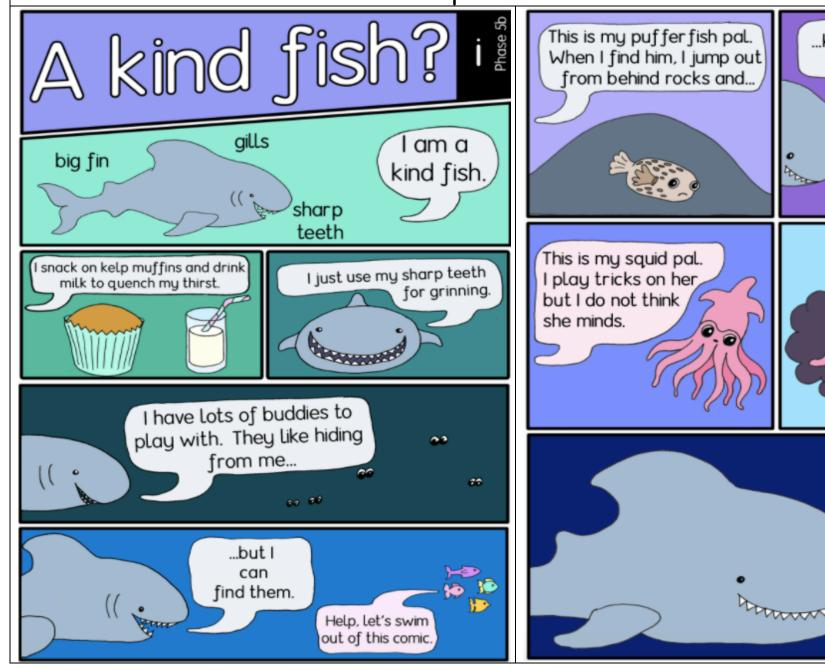
	Story	Character description	Rhyming words	Creative Writing	Handwriting
	This week's story is 'the	Think of words/phrases	Find examples of	Write about a new	We would love to see your
	lion inside'.	to describe the mouse	rhyming words	adventure that the	beautiful handwriting. We
	If you don't have the	and the lion. What are	throughout the book and	mouse and lion can have	have attached some
	story at home here is a	they like on the inside	use them to create your	together.	handwriting sheets.
	video.	and what do they look	own rhyming dictionary.		Maybe you could practice
Writing	https://www.youtube.co	like on the outside?	, 0	Remember:	writing some of the key
	m/watch?v=GlfDD3gYZ			Capital letters, full stops,	words from this week's
	<u>0</u>	Can you write your ideas		finger spaces,	story.
	<u>Task</u>	into sentences to make a		conjunctions and	Can you have a go at
	Can you write a new	character description?		adjectives.	writing your letters in
	blurb for the story?				'curly cursive'?
	Maybe you could draw a				Can you make your capital
	new front cover for the				letter the correct size?
	story as well.				
	Summer Term Week 5	Summer Term Week 5	Summer Term Week 5	Summer Term Week 5	Tens and ones
	Lesson 1 – compare	Lesson 2 – measure	Lesson 3 – measure	Lesson 4 – introduce	Roll two dice to make a 2-
	length and height	length (1)	length (2)	weight and mass	digit number and identify
					the tens and ones by
Maths	See sheet attached	See sheet attached	See sheet attached	See sheet attached	making them or drawing
IVIACIIS	below.	below.	below.	below.	them.
	Video link –	Video link –	Video link –	Video link –	e.g.
	https://whiterosemaths.	https://whiterosemaths.	https://whiterosemaths.	https://whiterosemaths.	25 has 2 tens and 5 ones
	com/homelearning/year-	com/homelearning/year-	com/homelearning/year-	com/homelearning/year-	l II
	<u>1/</u>	<u>1/</u>	<u>1/</u>	<u>1/</u>	11
	<u>Music</u>	<u>Topic</u>	<u>Creative</u>	Design and Technology	<u>PE</u>
	Research about your	Design a quiz for your	Take a virtual tour of the	Help make lunch by	Set up a newspaper relay
	favourite music	family. You will	National Gallery.	cutting and chopping	race using a rolled-up
	artist and make a poster	need to think of a set of	https://www.nationalgall	ingredients to help your	newspaper instead of a
Challenge	about them.	questions and answers	ery.org.uk/visiting/virtua	adult. You could make	baton.
Chanenge		which can be grouped	<u>l-tours</u>	food art.	Or
		into categories.	Which is your favourite		Cosmic Kids Yoga
		Perhaps you could	painting and why?	We would love to see	Joe Wicks PE
		include forfeits or bonus	Find out more about the	your yummy creations.	Go Noodle
		questions.	painting and artist.		

i says igh mind find wild pint blind child grind remind behind O says Oa no 50 90 old don't gold coldtold both


C says 5 cell central acid cycle ICY cent success December accent


g says | gent gym gem Gill gentle ginger Egypt maqıc danger

## 'i' phonics comic

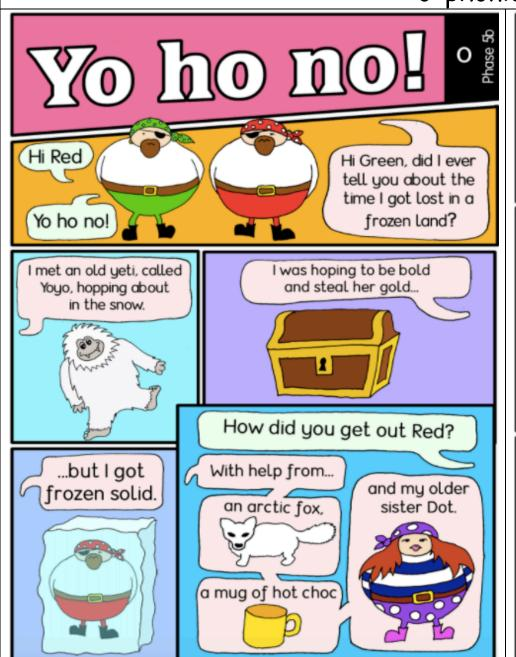








## 'o' phonics comic

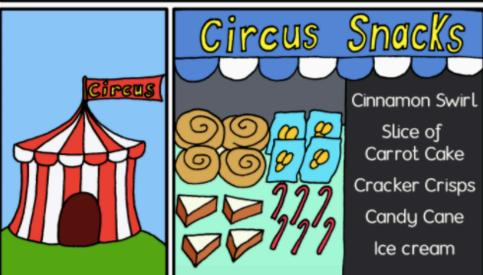







## 'c' phonics comic







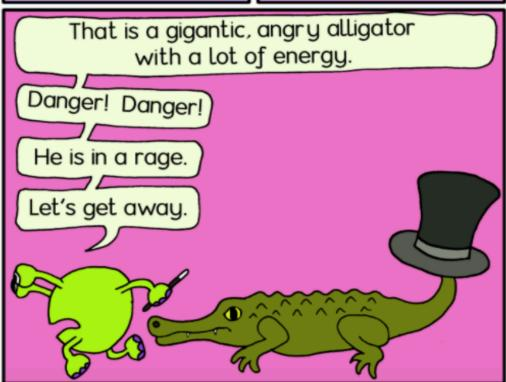
'g' phonics comic











## PYRAMID WORDS

You will need:

★ A pencil

Write your spelling words out in a pyramid shape.

# Example: snail = s s n s n a s n a i s n a i l

## Year I Common Exception Words

the do  $t\sigma$ today of said says are were was

is his has you your they be he me she


 $n\sigma$ go SO by my here there where Love come some

one once ask friend school put push pull full house our




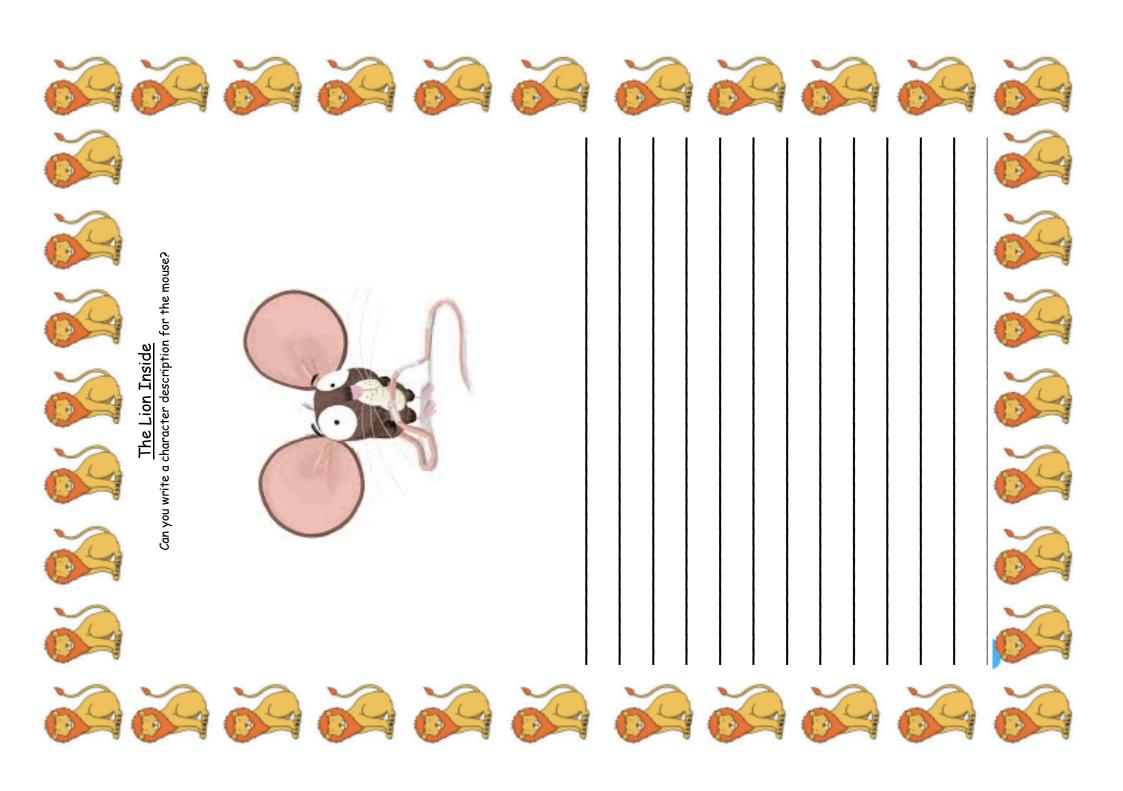
## Reading Comprehension Four Key Words

Read the sentence and colour the picture.




- . My body has green and blue stripes.
- 2. My left leg is blue and black.
- My feet are green with red spots.
- 4. My right leg is blue and black.
- 5. My arms have green and white stripes.
- . My hands are green with white spots.







## Handwriting Objectives

To begin to form lower-case letters in the correct direction, starting and finishing in the right place and to form capital letters





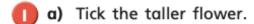


Can you have a go at writing your letters in 'curly cursive'?

Can you make your capital letter the correct size?

Aa Bb Cc Dd


## Compare lengths and heights








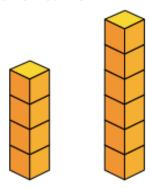
b) Tick the shorter tree.



c) Tick the longest ribbon.



d) Tick the taller tower.



Complete the sentences.








• C is longer than \_\_\_\_\_

\_\_\_\_\_\_ is the longest train.

\_\_\_\_\_ is the shortest train.

## Complete the sentences.



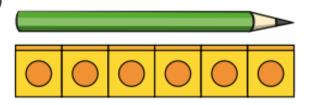
- a) \_\_\_\_\_ is the tallest.
- b) Mo is taller than \_\_\_\_\_\_.
- c) \_\_\_\_\_\_ is the shortest.

Compare the heights of your friends.

## Measure length (1)

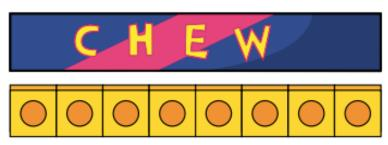
How long is each object?

a)

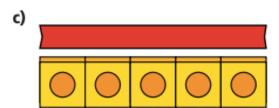


The pencil is cubes long.

b)



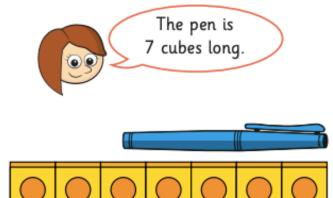
The chew bar is cubes long.



The ribbon is cubes long.

d) Use cubes to measure some objects in your classroom.


2



Do you agree with Rosie? \_\_\_\_\_

Talk about it with a partner.

Tommy is measuring objects.



Do you agree with Tommy? \_\_\_\_\_

- Measure objects in your classroom with these items.
  - cubes
  - hands
  - sticks

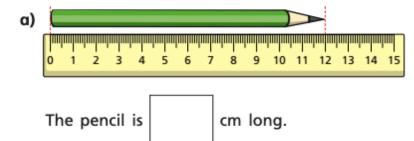
Which object is the longest?

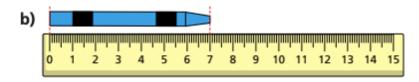
Which is the shortest?

How do you know?

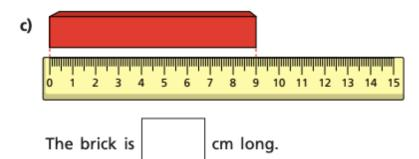
## Measure length (2)

How long is each object?



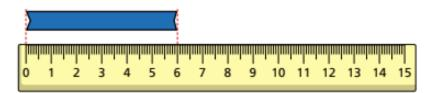


The crayon is cm long.



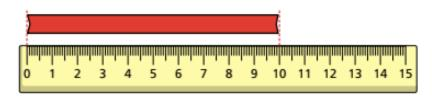
d) Measure the length of other objects in

(2) a) How long is the blue ribbon?



The blue ribbon is cm long.

b) How long is the red ribbon?

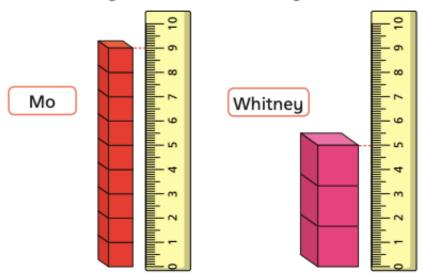


The red ribbon is cm long.

c) Which piece of ribbon is longer?

The \_\_\_\_\_ ribbon is longer.

Mo, Whitney and Eva are building towers.

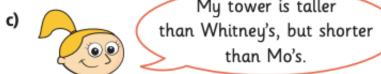


a) How tall is Mo's tower?



b) How tall is Whitney's tower?

Whitney's tower is		cm tall.
	Mu towa	r is tallar



How long could Eva's tower be?

Is there more than one answer?

## Introduce weight and mass

Which object is heavier?
Tick your answer.



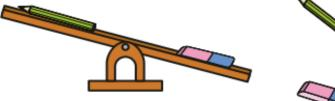






How do you know?

Which object is lighter?
Tick your answer.







How do you know?

The ball is lighter than the bottle.

Tick the picture that shows this.



Choose a phrase to complete the sentences.

more than less than the same as

The cube weighs\_\_\_\_\_the cylinder.

b)



The cuboid weighs\_\_\_\_\_the sphere.